THE STATE OF SOCIAL ENTERPRISE IN SINGAPORE 2021

► The Social Enterprise ecosystem in Singapore is vibrant and promising! In 2020, raiSE partnered with British Council to commission a study providing an updated snapshot of The State of Social Enterprise in Singapore since the last study in 2017.

We had 146 Social Enterprise respondents who:

- Prioritised their social mission alongside financial objectives.
- 2 Had more than 25% of revenue from trading activities.
- Directed a portion of their profits towards their social mission.

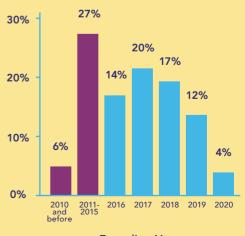
Note: For purposes of this study, respondents were qualified based on the above mentioned criteria. raiSE's Social Enterprise qualification framework can be found here: http://bit.ly/raiSEmembership

We uncovered that, out of 146 Social Enterprises:

64% are women-led
40% are youth-led

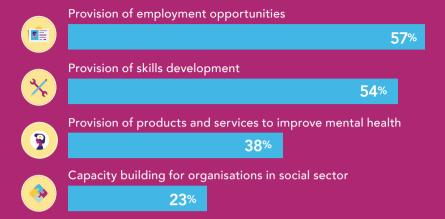


And 1/3 of SEs have been operating for more than 5 years.

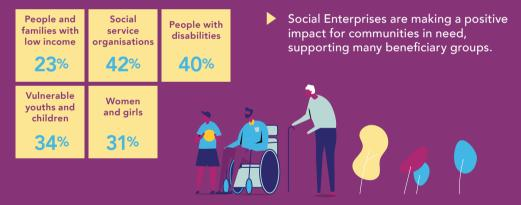


Founding Year

Social Enterprises seek to achieve a range of social objectives! Popular areas of impact include:



Target Beneficiary Groups

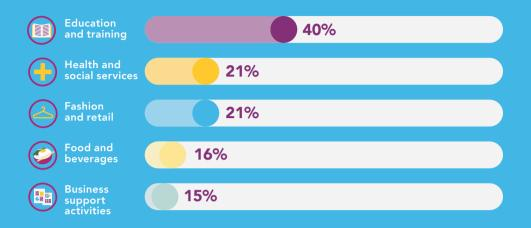


As a Social Enterprise, being able to measure social impact is crucial in articulating value to all stakeholders.

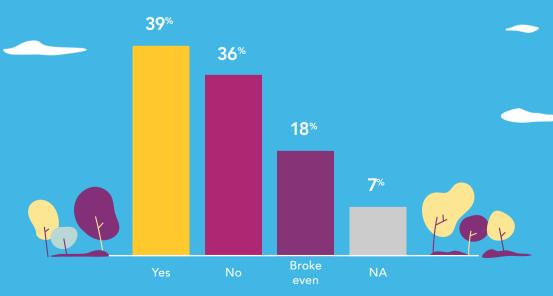


Social Enterprises are just like any other business!

▶ Operating in sectors we're familiar with!



Striving to succeed and flourishing while doing good, contributing to a total sector size of \$176 million SGD! (source: raiSE's Annual Report 2019)



Profit in the last financial year

Social Enterprises have similar challenges to other businesses:



A
S
Ш
G
Z
ш
<
I
C
_
0
H

- 1 Customer acquisition and market development
- 2 Access to financial support
- 3 Building internal capabilities
- 4 Lack of public awareness
- 5 Product/service development and innovation

The balancing of social impact and profits often result in Social Enterprises being faced with complex and multi-faceted challenges. Here are some of our recommendations for their continued growth towards sustainable impact.



Multi-stakeholder approach to attract customers for Social Enterprises



Invest in effective networks and platforms



Regional partnerships



Mentorship and support



Talent acquisition



For the full report, scan here.

This study was commissioned by raiSE and British Council, supported by HSBC. It was conducted together with Soristic Impact Collective with SEUK. It is part of a global series of Social Enterprise studies that can be downloaded at: www. britishcouncil.org/society/social-enterprise/reports













In association with and authored by

